



FACTORY AUTOMATION

Graphic Operation Terminal

e Factory

GOT2000 Series Wide Model



GLOBAL IMPACT OF MITSUBISHI ELECTRIC







Through Mitsubishi Electric's vision, "Changes for the Better" are possible for a brighter future.

Changes for the Better

"Changes for the Better" represents the Mitsubishi Electric Group's attitude to "always strive to achieve something better", as we continue to change and grow. Each one of us shares a strong will and passion to continuously aim for change, reinforcing our commitment to creating "an even better tomorrow".

Mitsubishi Electric is involved in many areas including the following:

Energy and Electric Systems

A wide range of power and electrical products from generators to large-scale displays.

Electronic Devices

A wide portfolio of cutting-edge semiconductor devices for systems and products.

Home Appliance

Dependable consumer products like air conditioners and home entertainment systems.

Information and Communication Systems

Commercial and consumer-centric equipment, products and systems.

Industrial Automation Systems

Maximizing productivity and efficiency with cutting-edge automation technology.



Our advances in AI and IoT are adding new value to society in diverse areas from automation to information systems. The creation of game-changing solutions is helping to transform the world, which is why we are honored to be recognized in the 2019 "Forbes Digital 100" as one of world's most influential digital corporations.



Index

1. Overview	04
2. Hardware	06
GT25 Wide Model	06
GT21 Wide Model	08
3. Features	10
4. Specifications	19
5. Product List	23
6. Support	25

Lineup

GT25

Wide

GOT2000 widescreen expands your view

Ethernet (2 ports) RS-232 RS-422/485 CC-Link IE Field Basic Sound output (built-in)

12.1 inch



WXGA 1280 x 800



GT2512-WXTBD

GT2512-WXTSD

10.1 inch





GT2510-WXTBD GT2510-WXTSD 7 inch





GT2507-WTBD GT2507-WTSD

Expands possibilities of GT21 models GT21

NEW

Wide Ethernet RS-232 RS-422/485 CC-Link IE Field Basic

7 inch







GT2107-WTBD GT2107-WTSD

GT Works3 HMI/GOT Screen Design Software

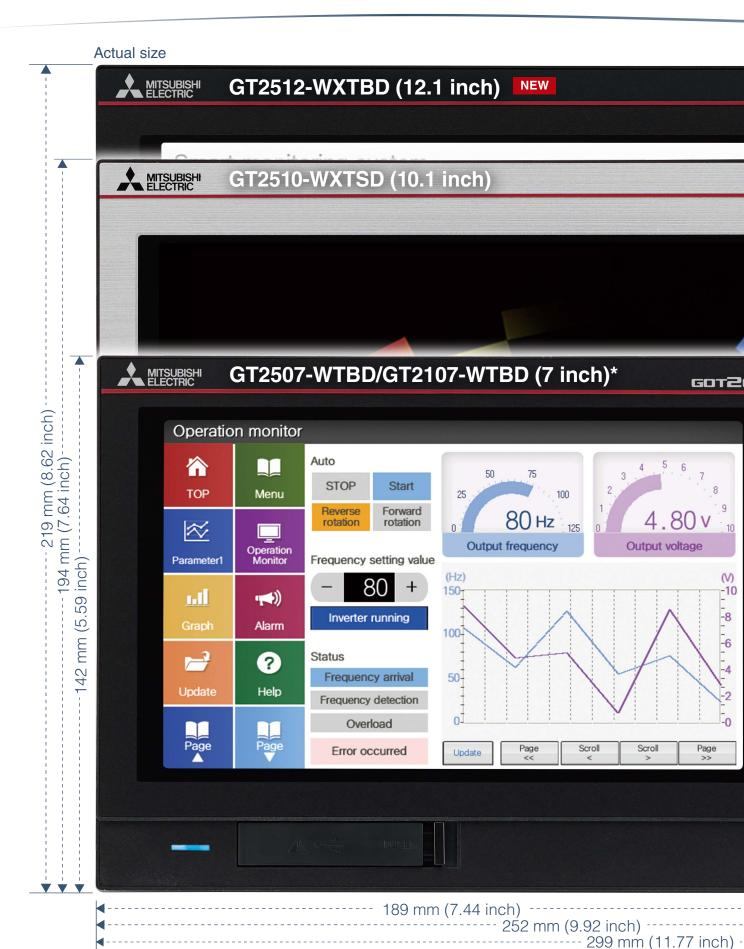
Professional designs in just a few clicks

You can design GOT widescreens with GT Works3, familiar software that can be commonly used for the GOT2000 Series.

GOT Screen Design Software **MELSOFT GT Works3**

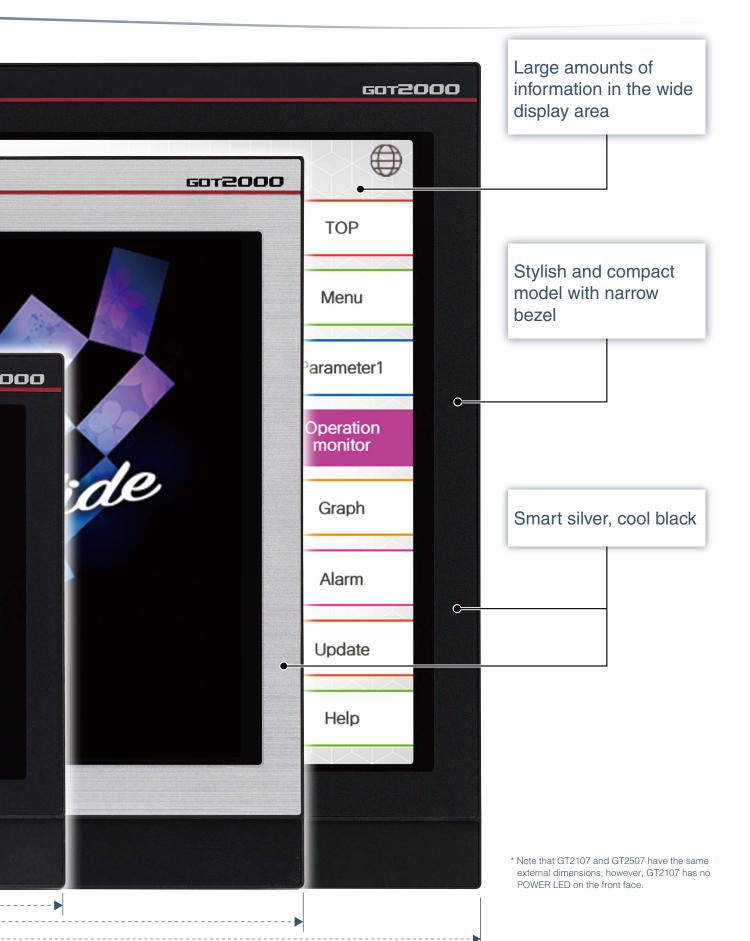


Widen Your View





The widescreen elegant body style presents a large amount of information with a high picture quality



GT25 wide model

For details



GOT2000 widescreen expands your view



Various interfaces are equipped in a compact body

The stylish design realized with a narrow bezel. The GOT2000 wide models are available in a choice of silver and black.

Two Ethernet ports and the built-in sound output interface* equipped as standard add value to your system.

^{*} A speaker with built-in amplifier is required separately.

Item	Specifications
Display	7" widescreen/10.1" widescreen/12.1" widescreen NEW , TFT color LCD, 65536 colors
Resolution	7": WVGA, 10.1": WXGA, 12.1": WXGA
Backlight	White LED
User memory	Memory for storage (ROM): 32 MB Memory for operation (RAM): 128 MB
Standard interface	Ethernet (2 ports), RS-232, RS-422/485 USB host (USB-A): 1 channel (USB 2.0 (High-Speed 480 Mbps)) USB device (USB Mini-B): 1 channel (USB 2.0 (High-Speed 480 Mbps)) Sound output interface (\(\phi \)3.5 minijack), SD memory card interface
Extension interface	_
Wireless LAN communication unit interface	For installing a wireless LAN communication unit

Ultra high resolution display improves expressiveness

Ultra high resolution WXGA screen* displays necessary and sufficient information on one screen. Small characters can be displayed clearly.

 * WXGA display on the 10.1 inch and 12.1 inch models. WVGA display on the 7 inch model.

About 3.3 times higher resolution displays small characters clearly



 $^{^{\}star}$ The example image shows the 10.1 inch model.

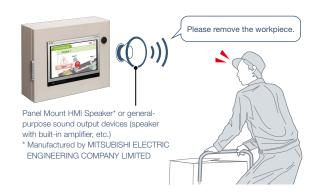


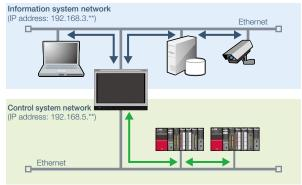
Add value to your system with sound notification

The built-in sound output interface makes it easy to implement the sound notification system (page 12, page 13). Not only by displaying the contents of events on the screen but also by notifying with sound, you can convey the necessary information to the operators.

Enable separation of information and control system networks

Two Ethernet ports physically separate the information system network in the office from the control system network at the production site. The network architecture becomes safer and more secure by setting different IP addresses for each network.





■ GT25 wide model external appearance [front face/rear face] *The example picture shows the 10.1 inch model.

10.1 inch model.



1 USB interface: device (USB Mini-B)

Connect to a personal computer and transfer data.

② USB interface: host (USB-A)

Transfer project data or read the data (logging data, etc.) to or from the GOT using the USB memory. A USB mouse, keyboard, barcode reader*, or RFID reader* can also be connected.

* USB keyboard (HID) compatible model only

3 Ethernet interface (2 ports)

Use Ethernet to simultaneously connect up to four types of industrial devices from different manufacturers. CC-Link IE Field Network Basic compatible devices can also be connected.

4 RS-422/485 interface


Connect to various industrial devices and barcode readers.

6 RS-232 interface

Connect to various industrial devices, barcode readers and serial printers.

Sound output interface (φ3.5 minijack)

Output sound by connecting \$43.5 stereo mini-plug (3-prong).



SD memory card interface

Save large volumes of data, including alarms and logging data.

Wireless LAN communication unit interface

Install a wireless LAN communication

GT21 wide model





Expands possibilities of GT21 models



The highest resolution screen in the GT21 models, with various built-in interfaces

The GOT2000 wide models are available in a choice of silver and black. In addition to the high resolution display, 65536 colors of LCD improves quality of screen display. The first GT21 model with the USB host enables you to connect a USB mouse and keyboard, or transfer data using a USB memory. In addition, Ethernet printers can be used.

Item	Specifications
Display	7" widescreen, TFT color LCD, 65536 colors
Resolution	WVGA
Backlight	White LED
User memory	Memory for storage (ROM): 15 MB
Standard interface	Ethernet, RS-232, RS-422/485 USB host (USB-A): 1 channel (USB 1.1 (Full-Speed 12 Mbps)) USB device (USB Mini-B): 1 channel (USB 1.1 (Full-Speed 12 Mbps)) SD memory card interface

Widescreen displays large amounts of information

High resolution WVGA screen has sufficient display area for long alarm messages.

5 times higher resolution greatly increases expressiveness





Remote monitoring provides wide access to application

Remote monitoring with the VNC server function is now available on GT21. By remotely connecting to GOT from personal computer or tablet, you can operate, monitor production equipment and connect to system devices.

* GT2107-W only among GT21 models.



Enhanced graphics

Outline fonts can now be used on GT21 model. Antialiasing smoothes out jagged text edges and displays clear characters, offering improved visibility of screen display.

* GT2107-W only among GT21 models.

Standard 16dot HQ Gothic

Trend graph

Wide Outline Gothic (antialiasing enabled)

Trend graph

Clear characters improve visibility

■ GT21 wide model external appearance [front face/rear face]



USB interface: device (USB Mini-B)

Connect to a personal computer and transfer data.

② USB interface: host (USB-A)

Transfer project data or read the data (logging data, etc.) to or from the GOT using the USB memory. A USB mouse, keyboard, barcode reader*, or RFID reader* can also be connected.

* USB keyboard (HID) compatible model only

3 Ethernet interface

Use Ethernet to simultaneously connect up to two types of industrial devices from different manufacturers. CC-Link IE Field Network Basic compatible devices can also be connected.

4 RS-422/485 interface

Connect to various industrial devices and barcode readers.

6 RS-232 interface

Connect to various industrial devices, barcode readers and serial printers.

6 SD memory card interface

Save large volumes of data, including alarms and logging data.

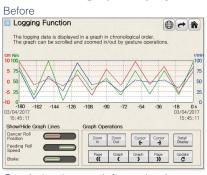


Improve visibility and operation of your application with GOT wide model

The GOT wide model has various advantages and benefits

The greater amount visual information, the higher productivity

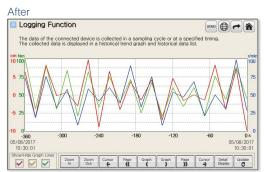
Increase the graph display area



Can I check more information in a graph on a single screen?



On wide model



The wider graph display area enables you to check a large amount of logged trend data.

Increase alarm information



Can I check more alarms on a single screen?

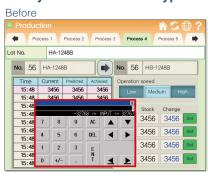


On wide model



Move the operation menu to the side of the widescreen and you can check more alarms.

Always show numeric keypad



Can I avoid hiding the information every time I enter a value to a numerical input?

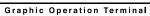


On wide model



Put the numerical keypad on the base screen and operate the screen while viewing necessary information.







Improve operability by always displaying the menu

✓ GT25 Wide ✓ GT21 Wide

Quickly change screens from every display screen



Do I always have to return to the menu screen?

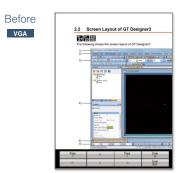


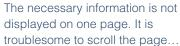
Arrange the menu on the side of the widescreen and switch screens with just one touch operation.

Display the whole page vertically using the document display function

✓ GT25 Wide □ GT21 Wide

View the whole page on one screen








After

WXGA

On wide model



Display the whole document page and check the information quickly.

Install GOT in confined spaces

☑ GT25 Wide ☑ GT21 Wide

Downsize the operation panel





The compact body can be installed vertically and enables downsizing of the machine.

Convey information easily and reliably with sound

GT Works3 can now be used to synthesize speech data.
Sound files can be created easily.



Support sound file creation

✓ GT25 Wide

☐ GT21 Wide

Speech synthesis function*1

Just enter text in GT Works3 to create a sound file of a message. (Up to 500 files can be registered.)

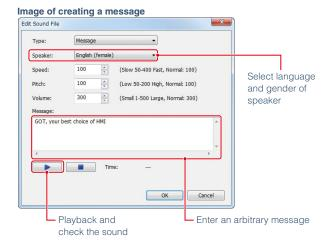
Messages can be created in 6 languages and you can select the speaker (female/male) for each language.

In addition, using FA Term Translation Tool*2 together can reduce time for multi-language screen creation and support globalization of the system.

- *1 GT Works Text to Speech License (SW1DND-GTVO-M) is required separately.
- *2 This tool is included with GT Works3. For the details, please refer to page 18 or contact your local sales office.

Supported language





Enhanced playback functions of sound files

Multiple files can be set and played back consecutively (up to 16 files). The playback time is now longer than before so that various messages can be used.

Sound file specifications

Item	Specifications
Sound file format	WAV format
Sampling frequency	8.000 kHz/16.000 kHz
Channel number	1 channel (monoral)
Maximum playback time	30 seconds per file 480 seconds for consecutive playback (up to 16 files)
Consecutive playback (by switch or trigger action)	Up to 16 files can be set
Playback specifications	Mute/cancel is supported

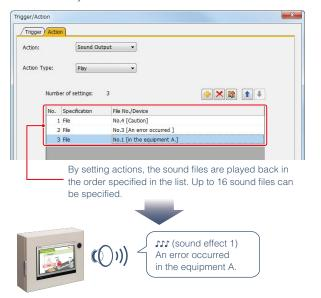
Cancel or mute the sound while it is being played back

After checking the situation, you can stop or mute the sound while it is being played back so that you do not need to worry about annoying other operators.



Easily set consecutive playback list (by switch operation or trigger action)

In GT Works3, just specify the files in the playlist in the order of your preference and the files are played back consecutively.



Specification details and restrictions

For the supported connection types and necessary option devices, please refer to the relevant product manual



Sound notification is useful at the worksite

✓ GT25 Wide □ GT21 Wide

Use message, sound effect, or melody to notify occurring events

When an alarm occurs, outputting a warning message or a warning sound can reliably convey the information to the operators who are working away from the GOT. It is also usable while screen saver is active.

Quickly notify the alarm information and the error cause of the equipment to reduce the downtime of the system.

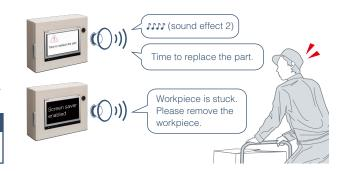
Playable sound file types

Message	
Create from arbitrary text	



Melody

More than 10 files are included



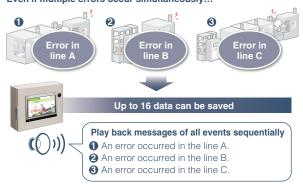
✓ GT25 Wide ☐ GT21 Wide

Additional functions

Even if multiple errors occur, playback all messages

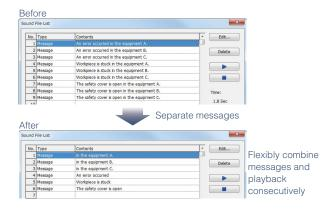
If multiple errors occurred simultaneously, GOT saves up to 16 data and notify all events. There is no need to worry about missing some occurred events.

Even if multiple errors occur simultaneously...



Consecutive playback reduces data size

You can extract common parts and register them as separate sound data to avoid saving duplicate data and reduce data size. To change messages, simply change the combination.



Useful tips about using sound notification

Change touch sound depending on the situation

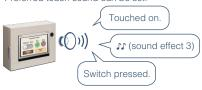
The touch sound can be changed depending on the worksite situation or the operator's preference.

Touch sound for various situations



Touch sound for each operator

Preferred touch sound can be set.



Use as the sound guidance when touching a switch

When touching a switch, a message guides you to the next operation and notifies cautions so that you can avoid operation mistakes in advance.



Announce a message in various languages sequentially

✓ GT25 Wide

☐ GT21 Wide

When there are operators who understand different languages, you can convey necessary information correctly to every operator.



Specification details and restrictions

For the supported connection types and necessary option devices, please refer to the relevant product manual.



GOT Web-based Remote Solutions

The GOT2000 improves visualization accessibility and reduces total cost of ownership

For the details, please refer to the following catalogs.

- GOT Web-based Remote Solutions Leaflet (L(NA)08399ENG)
- •GOT2000 Series GOT Mobile Function Application Examples (L(NA)08464ENG)



Monitor your worksite from a remote location

✓ GT25 Wide

☐ GT21 Wide

GOT Mobile function

Via GOT at the worksite, monitor the connected devices from computers and tablets in a remote location. By creating screens of different sizes depending on the device to use, you can display only necessary information in an easy-to-view layout.

- * A separate license (GT25-WEBSKEY
) is required.
- * Up to five clients can connect to one GOT at the same time.
- * Web browser (Google Chrome or Safari) is required on the client.

Adjust and start up production by up to five operators simultaneously without worrying about simultaneous operations

Up to five information devices (clients) can simultaneously access a single GOT. Exclusive control of authorization prevents conflicts between the on-site GOT and remote access device. (GOT network interaction)





^{*1} For the countries where the unit can be used and other details, please refer to the "Product list" (page 23).

✓ GT25 Wide

☐ GT21 Wide

Application examples

Quickly check the necessary information and reduce downtime

Prepare necessary manuals, web sites, and movie manuals in advance and you can check the information you need on tablets. (Hyperlink function)



Implement the ANDON system easily

Use GOT with a large monitor and a personal computer and you can implement the ANDON system. Each monitor can display a different initial screen just by turning on the power of the system. (ANDON function)



Specification details and restrictions



GOT Drive Control Interactive Solutions

Support startup, adjustment of servo systems with advanced functionality and improved connectivity

For the details, please refer to the following catalog
•GOT2000 Drive Control (Servo) Interactive
Solutions catalog (L(NA)08335ENG)




Support startup, adjustment, and maintenance of servo systems ✓ GT25 Wide ✓ GT21 Wide

Drive control interactive functions

The GOT2000 provides major functions of MR Configurator2 (supporting MR-J5, MR-J4, and MR-JE). The GOT Drive enhanced functionality is designed to eliminate need for additional hardware, software and suits customers' applications to speed up system startup, improve maintenance and troubleshooting.

System configuration example



Check the status of servo amplifier

The system launcher function supports SSCNET III/H. A graphical configuration diagram indicates the status of servo amplifier so that you can quickly identify the error cause and solve the problem. The drive recorder function can be started from the configuration diagram screen.

- * Not supported by GT21.
- * The system launcher for MR-J5 will be supported soon.

Support preventive maintenance of a servo system ✓ GT25 Wide ✓ GT21 Wide


Machine diagnosis function

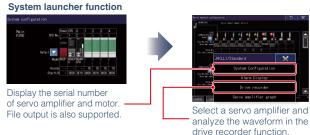
GOT displays the screen equivalent to the machine diagnosis of MR Configurator2 maintenance function. In addition, GOT can be used to log estimation values of servo amplifier and set threshold values so that you can compare these values to predict machine deterioration and make preventive maintenance easy.





Perform preventive maintenance before the machine stops

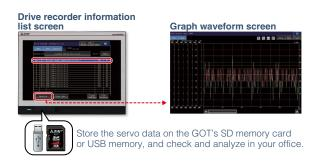




Identify error cause of a system problem ✓ GT25 Wide □ GT21 Wide

Drive recorder function

GOT displays the screen equivalent to the drive recorder of MR Configurator2. The data before and after the alarm occurrence can be read from the servo amplifier and displayed in a waveform or a list form so that you can quickly solve the problem.

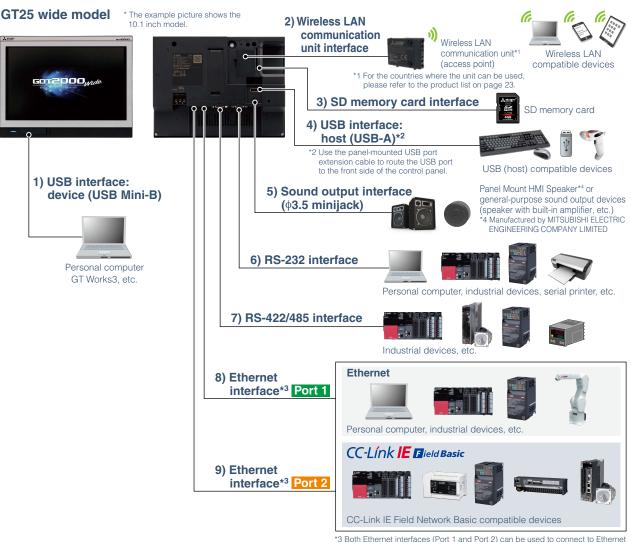


Specification details and restrictions

Easily connect to various industrial devices

Simply connect to various controllers using built-in interfaces of GOT

Built-in interfaces of GOT to connect to various industrial devices







Specification details and restrictions



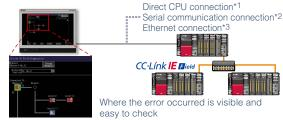


Support quick troubleshooting

CC-Link IE Field Network diagnostics

GOT can be used to check the CC-Link IE Field Network diagnostics screen. The function enables you to identify the error in the network at a glance without using a personal computer. If a problem occurs, you can quickly check where the error occurs, the error cause, and the event history and reduce downtime.

✓ GT25 Wide ☐ GT21 Wide



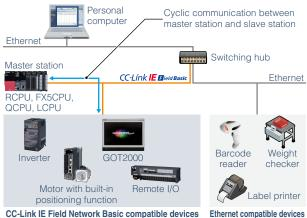
- *1 RCPU and FX5CPU do not support direct CPU connection.
- *2 FX5CPU does not support serial communication connection.
- *3 Connection to the Ethernet interface module of a programmable controller is not supported.

Highly flexible system configuration

Support CC-Link IE Field Network Basic

Use the standard Ethernet interface and connect GOT with CC-Link IE Field Network Basic compatible devices. Cyclic communication is supported. Ethernet TCP/IP communication can be used together with CC-Link IE Field Network Basic so that you can design more flexible system.

* For the details, please refer to the Technical Bulletin No. GOT-A-0104.

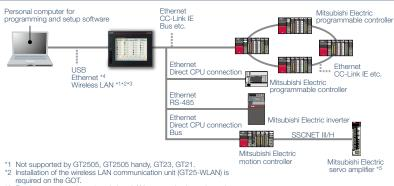


CC-Link IE Field Network Basic compatible devices

Easy debugging

FA transparent function

By connecting a personal computer to the front USB interface on the GOT, you can use the GOT as a transparent gateway to enable programming, startup, and adjustment of industrial devices. Users do not have to bother with opening the cabinet or changing cable connections.



- *3 For the countries where the wireless LAN communication unit can be
- used and other details, please refer to page 23.

 *A Not supported by GT2505, GT2505 handy, GT23, and GT21 when the GOT is connected to controllers via Ethernet connection.

 *5 GT21 does not support connection to Mitsubishi Electric servo amplifiers.

Specification details and restrictions

Support screen creation and globalization

Various reuse features help you reduce time for screen creation.

A convenient tool will help you more with your multi-language screen creation.



HMI/GOT Screen Design Software

Professional designs in just a few clicks

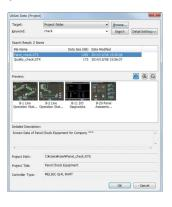
This integrated software is used to create professional screen designs for GOTs. Developed with the concepts of simplicity, sleekness, and user-friendliness in mind, this is a powerful tool that pushes boundaries and delivers endless design possibilities.





Utilize data (Projects)

Reuse all data from previous projects.



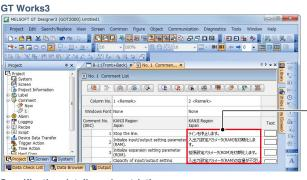
Utilize data (Screens)

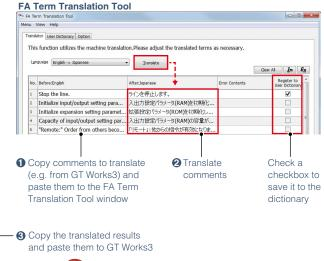
Reuse individual screens from past or sample projects. The settings are also applied and reused so that you can create project data easily.



FA Term Translation Tool

This is the software to translate comments (words, sentences) that are used in GT Works3 and other MELSOFT applications using the FA Term Translation Dictionary provided by Mitsubishi Electric. It can be used even if your computer is not connected to the Internet. You can create your own dictionary and switch dictionaries depending on your needs. The software supports creation of multiple language screens.







Specification details and restrictions

Function list

				Ontion		25	GT21	
Cate	gory		nction name	Option devices	Wide model	Standard model	Wide model	Standard model
		Figure			•	•	•	•
		Logo text			•	•	•	•
		Outline fon			•	•	•	_
		Touch swit	ch		•	•	•	•
		Lamp			•	•	•	•
			display, Numerical input		•	•	•	•
			y, Text input		•	•	•	•
			ay, Time display	*7	•	•	•	•
	Ē	Comment			•	•	•	•
	gure	Parts displ		*7	•	•	•	*5
	Figure/object functions	Parts move		*7	•	•	•	• *5
	ojec		data list display	*7	•	•	•	● *5
	l t	Simple alai			•	•	•	•
	nc	System ala			•	•	_	_
	tion	Alarm disp		*7	•	•	•	• *5
	S	Alarm disp	lay (system)	*7	•	•	_	_
		Recipe dis	play (record list)		•	•	•	•
		Graph			•	•	•	•
		Historical t	rend graph	*7	•	•	•	• *5
		Graphical i	meter		•	•	•	•
		Level, Pane	elmeter		•	•	•	•
		Slider			•	•	•	•
		Document	display	0	•	•	_	_
		Script parts	S		•	•	•	•
		Logging		*7	•	•	•	• *2
	Func	Recipe		*7	•	•	•	• *5
	tions	Device dat		•	•	•	•	
	Functions performed on background of GOT	Trigger act		•	•	•	•	
	form	Time action		*7	•	•	•	•
Screen design	edo		File output	*7	•	•	•	• *2
ее	n ba	Hard	Serial printer output		•	•	•	• *2
ď	ckgro	сору	Ethernet printer output		•	•	•	• *4
esi	bund	1- 7	PictBridge printer output	0		• *9		
gn	of G	Project scr		•	•	•	•	
	의	Object scri			•	•		
	Н	Barcode fu	·		•	•	•	• *2
		RFID funct			•	•	•	• *2
		GOT Mobil		0	•	•		
		VNC serve		0	•	•	•	
			computer operation function (Ethernet)	0	•	•		
		-	computer operation function (serial)	0				
			lay function	0				
				0				
	Functions	RGB displa Multimedia		0				
	i Cti			0		- *0		
	ons	External I/0		0		• *9		
	use		panel function	_		● *9		
			HDMI output NEW	0				_
	\ E E	function	RGB output function	0	_	_	_	_
	d L		File output	*7	•	•		
	eric	Report	Serial printer output	*7	•	•	•	• *2
	the	function	Ethernet printer output	*7	•	•	•	• *4
	with peripheral devices		PictBridge printer output	0	_	● *9	_	_
	dev		out function	○*8	•	• *9		_
	ice		ction, Client function		•	•	_	_
	Š	Mail send f			•	•	_	_
			ive function		•	•	_	_
		FTP server		*7	•	•	•	● */
		File transfe	r function (FTP transfer)	0	•	•	•	• *4
		File transfer fu	unction (GOT internal transfer)	0	•	•	_	_
		MES interfa	ace function	0	•	•	_	_
		Wireless L	AN function	0	•	• *9	_	_
		LICD manua	e, USB keyboard		•	•	•	_

gory	Function name	Option	GT25 Wide Standard		G1 Wide	Standard	
9019	r anotion name	devices	model		Wide model	mode	
	Base screen		•	•	•	•	
	Overlap window		•	•	•	•	
	Superimpose window		•	•	•	•	
	Dialog window		•	•	•	•	
	Mobile screen		•	•	_	_	
	Key window		•	•	•	•	
	Language switching		•	•	•	•	
	System information		•	•	•	•	
	Operator authentication function	*7	•	•	•	•	
	Operation log	0	•	•	NEW	_	
	Startup logo		•	•	•	•	
	KANA KANJI conversion		•	•	_	_	
D .	FA transparent			•	•	•	
GOT functions	SoftGOT-GOT link	0		•			
=	Backup/Restoration	0	•	•	•	•	
<u>5</u> .	Backup/Hestoration						
מממ	Multi-channel function		4 channels (No units can be mounted)	4 channels (Up to 3 units *9)	2 channels (No units can be mounted)	_	
	Station No. switching		•	•	•	•	
	GOT network interaction		•	•	_	_	
	Screen gesture function		_	_	_	_	
	Object gesture function		_	_	_	_	
	Security key authentication function		•	•	_	_	
	IP filter function		•	•	•	•	
	File manager	*7	•	•	_	_	
	Vertical display *1		(Rotate	(Rotate 90°to		(Rotati	
	Vision sensor monitor NEW		90°to left)	left *10)	90°to left)	90 to 110	
	Device monitor	*7	•	•	_	_	
		- /	•	•	•	•	
	Sequence program monitor (iQ-R ladder)	0	•	•	_	_	
	Sequence program monitor (Ladder)	0	•	_			
	Sequence program monitor (SFC)	0	•	•	_	_	
	Network monitor		•	•	_	_	
	CC-Link IE Field Network diagnostics		•	•	_	_	
	Intelligent module monitor		•	•			
	Drive recorder	*7	•	•		_	
		*7	_	-			
	Servo amplifier graph Motion program editor	/	• *6	• *6			
_	' "		NEW			_	
Mainte	Motion program I/O	0	● *6	• *6	_		
Maintenano	Motion program I/O Servo amplifier monitor	0	• *6 NEW	• *6	_	_	
Maintenance fi		0	NEW	_	_ 		
Maintenance func	Servo amplifier monitor	0	NEW	•	_ _ _ _	_ 	
Maintenance function	Servo amplifier monitor R motion monitor	0	NEW	•			
Maintenance functions	Servo amplifier monitor R motion monitor Q motion monitor		NEW •	•			
Maintenance functions	Servo amplifier monitor R motion monitor Q motion monitor Motion SFC monitor		NEW •	•			
Maintenance functions	Servo amplifier monitor R motion monitor Q motion monitor Motion SFC monitor CNC monitor 2		NEW •	•			
Maintenance functions	Servo amplifier monitor R motion monitor Q motion monitor Motion SFC monitor CNC monitor 2 CNC monitor CNC data I/O	0	NEW •	•			
Maintenance functions	Servo amplifier monitor R motion monitor Q motion monitor Motion SFC monitor CNC monitor 2 CNC monitor CNC data I/O CNC machining program edit	0	NEW	• • • • • • • • • • • • • • • • • • •	_ _ _	_ _ _	
Maintenance functions	Servo amplifier monitor R motion monitor Q motion monitor Motion SFC monitor CNC monitor 2 CNC monitor CNC data I/O CNC machining program edit Log viewer	0	NEW	• *6 • *6			
Maintenance functions	Servo amplifier monitor R motion monitor Q motion monitor Motion SFC monitor CNC monitor 2 CNC monitor CNC data I/O CNC machining program edit Log viewer FX list editor	0	NEW	• • • • • • • • • • • • • • • • • • •	_ _ _		
Maintenance functions	Servo amplifier monitor R motion monitor Q motion monitor Motion SFC monitor CNC monitor 2 CNC monitor CNC data I/O CNC machining program edit Log viewer FX list editor FX ladder monitor	· *7	NEW	• • • • • • • • • • • • • • • • • • •			
Maintenance functions	Servo amplifier monitor R motion monitor Q motion monitor Motion SFC monitor CNC monitor 2 CNC monitor CNC data I/O CNC machining program edit Log viewer FX list editor FX ladder monitor iQSS utility	0	NEW	• • • • • • • • • • • • • • • • • • •			
Maintenance functions	Servo amplifier monitor R motion monitor Q motion monitor Motion SFC monitor CNC monitor 2 CNC monitor CNC data I/O CNC machining program edit Log viewer FX list editor FX ladder monitor iQSS utility System launcher	· *7	NEW	*6 *6 *6			
Maintenance functions	Servo amplifier monitor R motion monitor Q motion monitor Motion SFC monitor CNC monitor 2 CNC monitor CNC data I/O CNC machining program edit Log viewer FX list editor FX ladder monitor iQSS utility	· *7	NEW	• • • • • • • • • • • • • • • • • • •		_ _ _	

- *1 Remote personal computer operation function (Ethernet) cannot be used. The following screens are displayed horizontally: utility screen, monitor and data management screens that are displayed from the utility screen (sequence program monitor, etc.). For the details of other GOT operations when placed vertically, please refer to the relevant product manual or the Help.
- *2 Excluding GT2103-PMBLS.
- *3 GT2104-RTBD only.
- *4 GT2104-RTBD, GT2103-PMBD only.
- *5 On GT2103-PMBLS, only the functions that do not require SD memory card can be used.
- *6 Only the GOTs with SVGA or higher resolution are supported.
- *7 An SD memory card, a USB memory, or a battery is required depending on conditions of use.
- *8 The sound output unit is required for the standard models. GT25 wide models have a built-in sound output interface so that the unit is not required.
- *9 Excluding GT2505-VTBD, GT2506HS-VTBD, and GT2505HS-VTBD.
- *10 To install GT2505-VTBD vertically, rotate the unit 90° to the right.

Specifications - GT25 wide model

General specifications

Item	Specifications					
Operating ambient temperature *1	0 °C to 55 °C *5					
Storage ambient temperature			-20 °C to	60 °C		
Operating ambient humidity		10% RF	l to 90% RH	, non-conder	nsing	
Storage ambient humidity		10% RF	H to 90% RH	, non-conder	nsing	
			Frequency	Acceleration	Half amplitude	Sweep count
	Compliant with	Under intermittent vibration	5 to 8.4 Hz	_	3.5 mm	10 times in each
Vibration resistance	JIS B 3502 and IEC 61131-2		8.4 to 150 Hz	9.8 m/s ²	_	X, Y, or Z direction
10010101100		Under continuous vibration	5 to 8.4 Hz	_	1.75 mm	
			8.4 to 150 Hz	4.9 m/s ²	_	_
Shock resistance	Compliant with JI	S B 3502 and IE0	61131-2 (147	m/s² (15G), 3 tii	mes in each X,	Y, or Z direction)
Operating atmosphere	No greasy fu	mes, corrosive and direc	gas, flammat t sunlight (as			luctive dust,
Operating altitude *2			2000 m (or less		
Installation location			Inside cont	rol panel		
Overvoltage category *3			II or le	ess		
Pollution degree *4	2 or less					
Cooling method	Self-cooling					
Grounding	Grounding with a sectional area of					

- Includes the temperature inside the enclosure of the control panel to which the GOT is installed
- Do not use or store the GOT under a pressure higher than the atmospheric pressure at altitude 0 m. Doing so may cause a malfunction. Air purging by applying pressure to the control panel may create clearance between the surface sheet and the touch panel. This may cause the touch panel to be not sensitive enough or the sheet to come off.
- This indicates the section of the power supply to which the equipment is assumed to be connected between the public electrical power distribution network and the machinery within the premises. Category II applies to equipment that is supplied with power from fixed facilities. The withstand surge voltage for the equipment with the rated voltage up to 300 V is 2500 V.
- This indicates the occurrence rate of conductive material in an environment where a device is used. Pollution degree 2 indicates an environment where only non-conductive pollution occurs normally and a temporary conductivity caused by condensation shall be expected depending on the conditions.
- When a protective cover for oil is mounted on the GOT, the maximum operating ambient temperature must be 5 °C lower than the one described in the general specifications.

Power supply specifications

			Specifications			
Item			GT2510-WXTBD GT2510-WXTSD	GT2507-WTBD GT2507-WTSD		
Power sup	oply voltage	2	4 V DC (+25%, -20%	6)		
Power sup	ply frequency		_			
	Under the maximum 20 W or less 16 W or less load		or less			
Power consumption	Main unit	14 W	9	W		
Consumption	Main unit (backlight OFF)	8 W	5 W			
Inrush cui	rrent	59 A or less (2 ms, ambient temperature: 25 °C, under the maximum load)				
Permissib instantane failure tim	eous power	5 ms or less				
Noise immunity		Noise voltage: 500 Vp-p, noise width: 1 µs, measured by a noise simulator with noise frequency ranging from 25 Hz to 60 Hz				
Withstand	l voltage	350 V AC for 1 mir	ute across power to	erminals and earth		
Insulation	resistance		ross power termina by an insulation re			

For the status of conforming to various standards and laws (CE, ATEX, UL/cUL, Class I Division 2, EAC, KC, KCs, and maritime certifications [ABS/BV/DNV GL/LR/NK/RINA]), please refer to the Mitsubishi Electric Factory Automation Global website (www.MitsubishiElectric.com/fa).

Operate and store the GOT in environments without direct sunlight, high temperature, dust, humidity, and vibrations.

Performance specifications

lkama		Specifications							
	Item	GT2512-WXTBD	GT2512-WXTSD	GT2510-WXTBD	GT2510-WXTSD	GT2507-WTBD	GT2507-WTSD		
	Display device			TFT o	olor LCD				
	Screen size	12.1" wic	12.1" widescreen 10.1" widescreen 7" widescreen						
	Resolution		WXGA: 128	0 × 800 dots		WVGA: 800) × 480 dots		
	Display size	261.12 (10.28) (W) × 16	3.2 (6.43) (H) mm (inch)	216.96 (8.54) (W) × 13	35.6 (5.34) (H) mm (inch)	152.40 (6.00) (W) × 91.	44 (3.60) (H) mm (inch)		
Display section *1*2	Number of displayed characters	16-dot star 12-dot star	16-dot standard font: 80 characters × 50 lines (two-byte characters) 12-dot standard font: 106 characters × 66 lines (two-byte characters) 12-dot standard font: 106 characters × 66 lines (two-byte characters) 12-dot standard font: 66 characters × 40 lines (two-byte characters)						
	Display color		65536 colors						
	Brightness adjustment		32 levels						
	Backlight			LED (Not	replaceable)				
	Backlight life *4		Approx. 50000 h	(operating ambient te	mperature: 25 °C, displa	y intensity: 50%)			
	Type			Analog r	esistive film				
T 1 1+2	Key size			Minimum 2 x 2	dots *8 (per key)				
Touch panel *3	Simultaneous press			Not available *5 (Only	1 point can be touched.)				
	Life		1 mil	lion touches or more (c	perating force: 0.98 N or	less)			
Panel color		Black	Silver *10	Black	Silver *10	Black	Silver *10		
User memory	User memory capacity				age (ROM): 32 MB tition (RAM): 128 MB				
	Life (number of write times)	100000 times							
Built-in clock pred	cision	±90 seconds/month (ambient temperature: 25 °C)							
Detterni		GT11-50BAT lithium battery							
Battery	Life	Approx. 5 years (ambient temperature: 25 °C)							
	RS-232	1 channel -	Fransmission speed: 11	5200, 57600, 38400, 19	9200, 9600, 4800 bps Co	onnector shape: D-sub 9	9-pin (male)		
	RS-422/485	1 channel Ti	ransmission speed: 115	200, 57600, 38400, 19	200, 9600, 4800 bps Co	nnector shape: D-sub 9	-pin (female)		
	Ethernet	2 channel	Data transfer method:	100BASE-TX, 10BASE-	T Connector shape: RJ4	5 (modular jack) AUTO	MDI/MDI-X		
	1100 (1 1)			1 channe	I (rear face)				
	USB (host)	USB version: USB 2.0 (High-Speed 480 Mbps) Connector shape: USB-A							
Built-in interface	LICE (device)			1 channe	(front face)				
	USB (device)		USB version: U	SB 2.0 (High-Speed 48	30 Mbps) Connector sha	pe: USB Mini-B			
	SD memory card			1 channel, SDHC com	pliant (maximum 32 GB)				
	Wireless LAN communication unit interface	For installing a wireless LAN communication unit							
	Sound output interface				, 8.000 kHz/16.000 kHz, i tereo mini-plug (3-prong)				
Buzzer output		Single tone (tone and tone length adjustable)							
POWER LED		2 colors (blue and orange)							
Protective structu	re *6	Front: IP67F *7*9 Inside control panel: IP2X							
Safety standards,	radio laws (as of March 2021)								
Maritime certificat	tions (as of March 2021)			-, ,	GL/LR/NK/RINA				
External dimension	nns				(H) × 48 (1.89) (D) mm (inch)				
Panel cut dimensi				243.5 (9.59) (W) × 18	5.5 (7.30) (H) mm (inch)	180.5 (7.11) (W) × 133	.5 (5.26) (H) mm (inch)		
Weight (excluding		1.7 (3.7		1.2 (2.	6) kg (lb)	0.75 (1.7	7) kg (lb)		
Compatible softw	are package	GT Works3 Version	1.250L or later *11		GT Works3 Version	1.175H or later *11			

- As a characteristic of liquid crystal display panels, bright dots (always lit) and dark dots (never lit) may appear on the panel. Since liquid crystal display panels comprise a great number of display elements, the appearance of bright and dark dots cannot be reduced to zero. Individual differences in liquid crystal display panels may cause differences in color, uneven brightness and flickering. Note that these phenomena are characteristics of liquid crystal display panels and it does not mean the products are defective or
- Flickering may occur due to vibration, shock, or the display colors
- When a stylus is used, the touch panel has a life of 100 thousand touches. The stylus must satisfy the following specifications.

 Material: polyacetal resin Tip radius: 0.8 mm or more
- To prevent the display section from burning in and lengthen the backlight life, enable the screen save function and turn off the backlight.
- If you touch two points or more simultaneously on the touch panel, a touch switch near the touched points may operate unexpectedly. Do not touch two points or more simultaneously on the touch panel.
- Note that the structure does not guarantee protection in all users' environments. The GOT may not be used in certain environments where it is subjected to splashing oil or chemicals for a long period of time or soaked in oil mist.
- To conform to IP67F, close the USB environmental protection cover by pushing the USB mark firmly. (The GOT conforms to IP2X when the USB environmental protection cover is open.)
- The minimum size of a key that can be arranged. To ensure safe use of the product, the
- of lollowing settings are recommended.

 Key size: 16 × 16 dots or larger

 Distance between keys: 16 dots or more
 The suffix "F" of IP67F is a symbol that indicates protection rate against oil. It is described in the Appendix of Japanese Industrial Standard JIS C 0920.
- *10 The lower part of the panel including the USB environmental protection cover is black.
- *11 The supported version varies depending on the GOT model. To use new functions, GT Works3 Version1.250L or later is required.

Specifications - GT21 wide model

General specifications

Item		Specifications				
Operating ambient temperature *1	0 °C to 55 °C (horizontal installation) *6, 0 °C to 50 °C (vertical installation)					
Storage ambient temperature			-20 °C to	60 °C		
Operating ambient humidity		10% RH	to 90% RH,	non-condens	sing *2	
Storage ambient humidity		10% RH	to 90% RH,	non-condens	sing *2	
			Frequency	Acceleration	Half amplitude	Sweep count
VIII	Compliant with	Under intermittent	5 to 8.4 Hz	_	3.5 mm	10 times in each
Vibration resistance	JIS B 3502 and IEC 61131-2	vibration	8.4 to 150 Hz	9.8 m/s ²	_	X, Y, or Z direction
resistance		Under continuous vibration	5 to 8.4 Hz	_	1.75 mm	
			8.4 to 150 Hz	4.9 m/s ²	_	-
Shock resistance	Compliant with JI	S B 3502 and IEC	61131-2 (147	m/s² (15G), 3 tii	mes in each X,	Y, or Z direction)
Operating atmosphere	No greasy fu	mes, corrosive and direc	gas, flammat t sunlight (as			ductive dust,
Operating altitude *3			2000 m (or less		
Installation location			Inside cont	rol panel		
Overvoltage category *4			II or le	ess		
Pollution degree *5	2 or less					
Cooling method	Self-cooling					
Grounding	Grounding with a sectional area of					

- Includes the temperature inside the enclosure of the control panel to which the GOT is installed. If the ambient temperature exceeds 40 °C, the absolute humidity must not exceed 90% RH at 40 °C.
- Do not use or store the GOT under a pressure higher than the atmospheric pressure at altitude 0 m. Doing so may cause a malfunction. Air purging by applying pressure to the control panel may create clearance between the surface sheet and the touch panel. This may cause the touch panel to be not sensitive enough or the sheet to come off.
- This indicates the section of the power supply to which the equipment is assumed to be connected between the public electrical power distribution network and the machinery within the premises. Category II applies to equipment that is supplied with power from fixed facilities. The withstand surge voltage for the equipment with the rated voltage up to 300 V is 2500 V.
- This indicates the occurrence rate of conductive material in an environment where a device is used. Pollution degree 2 indicates an environment where only non-conductive pollution occurs normally and a temporary conductivity caused by condensation shall be expected depending on the conditions.
- When a protective cover for oil is mounted on the GOT, the maximum operating ambient temperature must be 5 °C lower than the one described in the general specifications.

Power supply specifications

		Specifications
Item		GT2107-WTBD GT2107-WTSD
Power sup	oply voltage	24 V DC (+10%, -15%)
Power sup	ply frequency	_
Power	Under the maximum load	11.3 W or less
consumption	Main unit (backlight OFF)	7.0 W
Inrush cui	rrent	35 A or less (3 ms, ambient temperature: 25 °C, under the maximum load)
Permissible instantaneous power failure time		5 ms or less
Noise immunity		Noise voltage: 1000 Vp-p, noise width: 1 μs, measured by a noise simulator with noise frequency ranging from 30 Hz to 100 Hz
Withstand	d voltage	500 V AC for 1 minute across power terminals and earth
Insulation	resistance	500 V DC across power terminals and earth, 10 M Ω or more by an insulation resistance tester

For the status of conforming to various standards and laws (CE, ATEX, UL/cUL, Class I Division 2, EAC, KC, KCs, and maritime certifications [ABS/BV/DNV GL/ LE/NK/RINA], please refer to the Mitsubishi Electric Factory Automation Global website (www.MitsubishiElectric.com/fa).

Operate and store the GOT in environments without direct sunlight, high temperature, dust, humidity, and vibrations.

Performance specifications

Item		Specifications				
	item	GT2107-WTBD	GT2107-WTSD			
Display device		TFT color LCD				
	Screen size	7* widescreen				
	Resolution	WVGA: 800	× 480 dots			
	Display size	152.40 (6.00) (W) \times 91.44 (3.60) (H) mm (inch)				
Display section *1*2	Number of displayed characters	16-dot standard font: 50 characters \times 30 lines (two-byte characters) 12-dot standard font: 66 characters \times 40 lines (two-byte characters)				
	Display color	65536	colors			
	Brightness adjustment	32 levels				
	Backlight	LED (Not replaceable)				
	Backlight life *4	Approx. 50000 h (operating ambient terr	nperature: 25 °C, display intensity: 50%)			
	Type	Analog res	sistive film			
	Key size	Minimum 2 × 2 o	dots *8 (per key)			
Touch panel *3	Simultaneous press	Not available *5 (Only 1	point can be touched.)			
	Life	1 million touches or more (op	perating force: 0.98 N or less)			
Panel color		Black	Silver *10			
	User memory capacity	Memory for storage	ge (ROM): 15 MB			
User memory	Life (number of write times)	100000 times				
Built-in clock precision		±45 seconds/month (ambient temperature: 25 °C)				
		GT11-50BAT lithium battery				
Battery	Life	Approx. 5 years (ambie	ent temperature: 25 °C)			
	RS-232	1 channel Transmission speed: 115200, 57600, 38400, 19200, 9600, 4800 bps Connector shape: D-sub 9-pin (male)				
	RS-422/485	1 channel Transmission speed: 115200, 57600, 38400, 19200, 9600, 4800 bps Connector shape: D-sub 9-pin (female) Terminating resistor: OPEN/110 Ω/330 Ω (switched with the terminating resistor setting switch)				
	Ethernet	1 channel Data transfer method: 100BASE-TX, 10BASE-T Connector shape: RJ45 (modular jack) AUTO MDI/MDI-X				
	1100 (1 1)	1 channel (rear face)				
D 30.1 1 1 1	USB (host)	USB version: USB 1.1 (Full-Speed 1	12 Mbps) Connector shape: USB-A			
Built-in interface		1 channel (front face)				
	USB (device)	USB version: USB 1.1 (Full-Speed 12 Mbps) Connector shape: USB Mini-B				
	SD memory card	1 channel, SDHC comp				
	Wireless LAN communication unit interface	-	_			
Sound output interface —		_				
Buzzer output	'	Single tone (tone I	length adjustable)			
POWER LED		_				
Protective structure *6		Front: IP67F *7*9 Inside control panel: IP2X				
Safety standards, radio laws (as of March 2021)		CE, UL, cUL, EAC, KC				
Maritime certifications (as of March 2021)						
External dimensions		189 (7.44) (W) × 142 (5.59) (H) × 48 (1.89) (D) mm (inch)				
Panel cut dimensions		180.5 (7.11) (W) × 133.5 (5.26) (H) mm (inch)				
Weight (excluding	g a fitting)	0.7 (1.54) kg (lb)				
Compatible softw		GT Works3 Version1.170C or later *11				
			atura daga nat guarantas protestian in all usara' an iranmenta. The			

- *1 As a characteristic of liquid crystal display panels, bright dots (always lit) and dark dots (never lit) may appear on the panel. Since liquid crystal display panels comprise a great number of display elements, the appearance of bright and dark dots cannot be reduced to zero. Individual differences in liquid crystal display panels may cause differences in color, uneven brightness and flickering. Note that these phenomena are characteristics of liquid crystal display panels and it does not mean the products are defective or damaged.
- Flickering may occur due to vibration, shock, or the display colors. When a stylus is used, the touch panel has a life of 100 thousand touches. The stylus
- must satisfy the following specifications.

 Material: polyacetal resin Tip radius: 0.8 mm or more
- To prevent the display section from burning in and lengthen the backlight life, enable the screen save function and turn off the backlight.
- If you touch two points or more simultaneously on the touch panel, a touch switch near the touched points may operate unexpectedly. Do not touch two points or more simultaneously on the touch panel.
- Note that the structure does not guarantee protection in all users' environments. The GOT may not be used in certain environments where it is subjected to splashing oil or chemicals for a long period of time or soaked in oil mist.

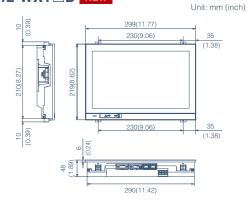
 To conform to IP67F, close the USB environmental protection cover by pushing the USB mark firmly. (The GOT conforms to IP2X when the USB environmental protection cover is coope).
- Is open.)
 The minimum size of a key that can be arranged. To ensure safe use of the product, the following settings are recommended.

 Key size: 16 x 16 dots or larger Distance between keys: 16 dots or more
 The suffix "P" of IP67F is a symbol that indicates protection rate against oil. It is described in the Appendix of Japanese Industrial Standard JIS C 0920.

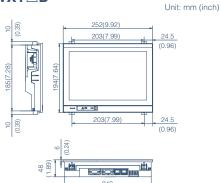
- *10 The lower part of the panel including the USB environmental protection cover is black.
- *11 The supported version varies depending on the GOT model. To use new functions, GT Works3 Version1.250L or later is required.

GT25 wide model

GT2512-WXT□D NEW



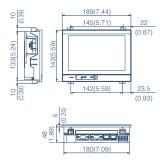
GT2510-WXT□D



243 (9.57)

GT2507-WT□D

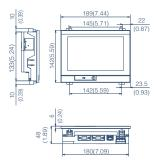
Unit: mm (inch)



GT21 wide model

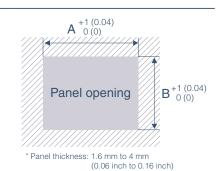
GT2107-WT□D

Unit: mm (inch)



Panel cut dimensions

			Unit: mm (inch)
Screen size	Model	A	
12.1" widescreen	GT2512-WXT□D	290.5 (11.44)	210.5 (8.29)
10.1" widescreen	GT2510-WXT□D	243.5 (9.59)	185.5 (7.30)
7" widescreen	GT2507-WT□D GT2107-WT□D	180.5 (7.11)	133.5 (5.26)



Product list

GOTs

Classification		Model	Model Screen size		Panel color	Power
		GT2512-WXTBD NEW	12.1" WXGA	TFT color 65536 colors	Black	
	GT25	GT2512-WXTSD NEW	12.1 WAGA		Silver *1	
Wide model		GT2510-WXTBD	- 10.1" WXGA		Black	
		GT2510-WXTSD			Silver *1	24 V DC
		GT2507-WTBD	- 7" WVGA		Black	
		GT2507-WTSD			Silver *1	
		GT2107-WTBD	7" WVGA	TFT color 65536 colors	Black	24 V DC
		GT2107-WTSD			Silver *1	24 V DC

^{*1} The lower part of the panel including the USB environmental protection cover is black.

Communication units

		Specifications		Supported model	
Product name	Model			GT21 Wide	
Wireless LAN communication unit *1		IEEE802.11b/g/n compliant, built-in antenna, wireless LAN access point (base station) *2, station (client), connection to personal computer, tablet, smartphone Compliance with*3: Japan Radio Law, FCC standards, RE Directive*4 (R&TTE Directive), SRRC, KC	•	_	

- *1 Data transfer in wireless LAN communication may not be as stable as that in cable communication. A packet loss may occur depending on the surrounding environment and the installation location. Be sure to perform a confirmation of operation before using this product.
- *2 When [Operation Mode] is set to [Access Point] in [Wireless LAN Setting] of GT Designer3, up to five stations are connectable.
- *3 The product with hardware version A complies with Japan Radio Law and can be used only in Japan. The product with hardware version B or later complies with FCC standards and RE Directive and can be used in Japan, the United States, the EU member states, Switzerland, Norway, Iceland, and Liechtenstein. The product with hardware version D or later complies with SRRC and KC and can be used in Japan, the United States, the EU member states, Switzerland, Norway, Iceland, Liechtenstein, China (excluding Hong Kong, Macau, Taiwan), and South Korea. For the latest information about countries where the unit can be used, please refer to the Mitsubishi Electric Factory Automation Global website (www.MitsubishiElectric.com/fa).
- *4 The wireless LAN communication unit has conformed to the RE directive since March 31, 2017.

Options

Product name	Model	Specifications		Supporto GT25 Wide	ed model GT21 Wide
	GT25-12WPSGC NEW	For 12.1" wide models	Antiglare type	•	_
	GT25-10WPSGC	For 10.1" wide models	Transparent Without a hole for the USB environmental protection cover *1 Transparent Transparent	•	_
Protective sheet	GT21-07WPSGC	For 7" wide models	A set of 5 sheets	•	•
Protective sneet	GT25-12WPSCC NEW	For 12.1" wide models	Clear type	•	_
	GT25-10WPSCC	For 10.1" wide models	Transparent Without a hole for the USB environmental protection cover *1 Transparent Transparent	•	_
	GT21-07WPSCC	For 7" wide models	A set of 5 sheets	•	•
Stand	GT25-10WSTAND	For 10.1" wide models		•	_
Stariu	GT21-07WSTAND	For 7" wide models		•	•
USB environmental protection cover	GT21-WUCOV	For 12.1" wide/10.1" Environmental protection cover for the USB interface on the wide/7* wide models GOT front face (for replacement)		•	•
	GT21-12WPCO NEW	For 12.1" wide models		•	_
Protective cover for oil *3	GT21-10WPCO	For 10.1" wide models		•	_
	GT21-07WPCO	For 7" wide models		•	•
	NZ1MEM-2GBSD	SD memory card for GOT, 2 GB		•	•
SD memory card	NZ1MEM-4GBSD	SDHC memory card for GOT, 4 GB		•	•
3D Memory Card	NZ1MEM-8GBSD	SDHC memory card for GOT, 8 GB		•	•
	NZ1MEM-16GBSD	SDHC memory card for GOT, 16 GB		•	•
Battery	GT11-50BAT	Battery for backup of SRAM data, clock data, and system status log data *2.		(For replacement)	(For replacement)
Panel-mounted USB port extension	GT14-C10EXUSB-4S	Cable length: 1m, side of the control	for routing the USB port (host) of the GOT rear face to the front panel	•	•
USB cable (data transfer cable)	GT09-C30USB-5P	Cable length: 3m, for connecting a personal computer (screen design software) and GOT		•	•

The protective sheet is shaped not to cover the USB environmental protection cover.

GT21 does not support the system status log data backup function.

Check if the protective cover for oil can be used in the actual environment before use. When using the cover, the front USB interface cannot be used.

Software

					Support	ed model
Product name	Model	Description			GT25 Wide	GT21 Wide
	SW1DND-GTWK3-E	English Version	Standard license product	DVD-ROM		
HMI/GOT Screen Design Software MELSOFT GT Works3	SW1DND-GTWK3-EA		Volume license product *1*5	DVD-NOIVI	•	•
WEEGOTT GT WORKS	SW1DND-GTWK3-EAZ		Additional license product *1*2			
GT Works Text to Speech License *4	SW1DND-GTVO-M	Standard license product		•	_	
	GT25-VNCSKEY-1	1 license			•	•
VNC Server Function License *3	GT25-VNCSKEY-5	5 licenses			•	•
VINC Server Fulliction License	GT25-VNCSKEY-10	10 licenses			•	•
	GT25-VNCSKEY-20	20 licenses			•	•
	GT25-WEBSKEY-1	1 license			•	_
GOT Mobile Function License *3	GT25-WEBSKEY-5	5 licenses			•	_
GOT MODILE FUNCTION LICENSE 3	GT25-WEBSKEY-10	10 licenses			•	_
	GT25-WEBSKEY-20	20 licenses			•	_

- *1 The desired number of licenses (2 or more) can be purchased. For details, please contact your local sales office.

 *2 This product does not include the DVD-ROM. Only the license certificate with the product ID No. is issued.

 *3 Each GOT requires one license.

 *4 To edit sound files, each personal computer requires one license.

 *5 Volume license product is not sold separately and should be purchased with the standard license product.

Support



China Mainland

Shanghai FA Center

Mitsubishi Electric Automation (China) Ltd. Mitsubishi Electric Automation Center, No.1386

Hongqiao Road, Shanghai, China Tel: +86-21-2322-3030 / Fax: +86-21-2322-3000(9611#)

Beijing FA Center Mitsubishi Electric Automation (China) Ltd. Beijing Branch

5/F, ONE INDIGO, 20 Jiuxianqiao Road Chaoyang District, Beijing, China Tel: +86-10-6518-8830 / Fax: +86-10-6518-2938

Tianjin FA Center Mitsubishi Electric Automation (China) Ltd. Tianjin Branch

Room 3203 City Tower, No.35, Youyi Road, Hexi District, Tianjin, China Tel: +86-22-2813-1015 / Fax: +86-22-2813-1017

Guangzhou FA Center Mitsubishi Electric Automation (China) Ltd. Guangzhou Branch

Room 1609, North Tower, The Hub Center, No.1068, Xingang East Road, Haizhu District, Guangzhou, China Tel: +86-20-8923-6730 / Fax: +86-20-8923-6715

Taipei FA Center SETSUYO ENTERPRISE CO., LTD.

3F, No.105, Wugong 3rd Road, Wugu District, New Taipei City 24889, Taiwan Tel: +886-2-2299-9917 / Fax: +886-2-2299-9963

Korea FA Center Mitsubishi Electric Automation Korea Co., Ltd.

8F, Gangseo Hangang Xi-tower A, 401, Yangcheon-ro, Gangseo-Gu, Seoul 07528, Korea Tel: +82-2-3660-9632 / Fax: +82-2-3664-0475

ASEAN

ASEAN FA Center

Mitsubishi Electric Asia Pte. Ltd.

307 Alexandra Road, Mitsubishi Electric Building, Singapore 159943 Tel: +65-6470-2475 / Fax: +65-6476-7439

Indonesia

Indonesia FA Center

PT. Mitsubishi Electric Indonesia Cikarang Office JI. Kenari Raya Blok G2-07A Delta Silicon 5, Lippo Cikarang - Bekasi 17550, Indonesia Tel: +62-21-2961-7797 / Fax: +62-21-2961-7794

Vietnam

Hanoi FA Center Mitsubishi Electric Vietnam Co., LTD.

Hanoi Branch
6th Floor, Detech Tower, 8 Ton That Thuyet Street, My Dinh 2 Ward, Nam Tu Liem District, Hanoi,

Tel: +84-24-3937-8075 / Fax: +84-24-3937-8076

Ho Chi Minh FA Center Mitsubishi Electric Vietnam Co., LTD.

Ho Chi Minh Head Office 11th & 12th Floor, Viettel Tower B, 285 Cach Mang Thang 8 Street, Ward 12, District 10, Ho Chi Minh City,

Tel: +84-28-3910-5945 / Fax: +84-28-3910-5947

Thailand

Thailand FA Center Mitsubishi Electric Factory Automation (Thailand) Co., Ltd.

101, True Digital Park Office, 5th Floor, Sukhumvit Road, Bangchak, Phra Khanong, Bangkok 10260, Thailand Tel: +66-2092-8600 / Fax: +66-2043-1231-33

Philippines

Philippines FA Center MELCO Factory Automation Philippines Inc.

128, Lopez-Rizal St. Brgy, Highway Hills Mandaluyong City, MM, Philippines Tel: +63-(0)2-8256-8042 / Fax:

India

India Pune FA Center Mitsubishi Electric India Pvt. Ltd.

Emerald House, EL-3, J Block, M.I.D.C., Bhosari, Pune - 411026, Maharashtra, India Tel: +91-20-2710-2000 / Fax: +91-20-2710-2100

India Gurgaon FA Center Mitsubishi Electric India Pvt. Ltd. Gurgaon Second office MEI-GGN (UDY)

Plot 517, Ground floor, Udyog Vihar Pha Gurugram 122008, Haryana, India Tel: +91-124-463-0300 / Fax: +91-124-463-0399

India Bangalore FA Center Mitsubishi Electric India Pvt. Ltd.

Bangalore Branch
Prestige Emerald, 6th Floor, Municipal No.2, Madras Bank Road, Bangalore - 560001, Karnataka, India Tel: +91-80-4020-1600 / Fax: +91-80-4020-1699

India Chennai FA Center Mitsubishi Electric India Pvt. Ltd. Chennai Branch

Citilights Corporate Centre No.1, Vivekananda Road, Srinivasa Nagar, Chetpet, Chennai - 600031,

Tamil Nadu, India Tel: +91-44-4554-8772 / Fax: +91-44-4554-8773

India Ahmedabad FA Center Mitsubishi Electric India Pvt. Ltd.

Ahmedabad Branch

B/4, 3rd Floor, SAFAL Profitaire, Corporate Road, Prahaladnagar, Satellite, Ahmedabad - 380015, Gujarat, India Tel: +91-79-6512-0063 / Fax: -

India Coimbatore FA Center Mitsubishi Electric India Pvt. Ltd.

Coimbatore Branch

BMH Srinivas, 2nd Floor, Door No.1604, Trichy Road, Near ICICI Bank, Coimbatore - 641018, Tamil Nadu, India Tel: +91-422-438-5606 / Fax: -

Americas

North America FA Center Mitsubishi Electric Automation, Inc.

500 Corporate Woods Parkway, Vernon Hills, IL 60061, U.S.A. Tel: +1-847-478-2100 / Fax: +1-847-478-2253

Mexico

Mexico FA Center Mitsubishi Electric Automation, Inc. Queretaro Office

Parque Tecnologico Innovacion Queretaro Lateral Carretera Estatal 431, Km 2+200, Lote 91 Modulos 1 y 2 Hacienda la Machorra, CP 76246, El Marques, Queretaro, Mexico Tel: +52-442-153-6014 / Fax: -

Mexico City FA Center Mitsubishi Electric Automation, Inc. Mexico Branch

Mariano Escobedo #69, Col. Zona Industrial, Tlalnepantla Edo. Mexico, C.P.54030 Tel: +52-55-3067-7511 / Fax:

Mexico Monterrey FA Center Mitsubishi Electric Automation, Inc.

Monterrey Office
Plaza Mirage, Av. Gonzalitos 460 Sur, Local 28, Col. San Jeronimo, Monterrey, Nuevo Leon, C.P. 64640, Mexico Tel: +52-55-3067-7521 / Fax: -

Brazil FA Center Mitsubishi Electric do Brasil Comercio e Servicos Ltda.

Avenida Adelino Cardana, 293, 21 andar, Bethaville, Barueri SP, Brasil Tel: +55-11-4689-3000 / Fax: +55-11-4689-3016

Europe

Europe FA Center Mitsubishi Electric Europe B.V. Polish Branch ul. Krakowska 48, 32-083 Balice, Poland Tel: +48-12-347-65-00 / Fax: -

Germany FA Center

Mitsubishi Electric Europe B.V. German Branch Mitsubishi-Electric-Platz 1, 40882 Ratingen, Germany Tel: +49-2102-486-0 / Fax: +49-2102-486-1120

UK FA Center

Mitsubishi Electric Europe B.V. UK Branch

Travellers Lane, Hatfield, Hertfordshire, AL10 8XB, U.K. Tel: +44-1707-27-8780 / Fax: +44-1707-27-8695

Italy FA Center

Italy FA Center Mitsubishi Electric Europe B.V. Italian Branch Centro Direzionale Colleoni - Palazzo Sirio, Viale Colleoni 7, 20864 Agrate Brianza (MB), Italy Tel: +39-039-60531 / Fax: +39-039-6053-312

Czech Republic FA Center

Mitsubishi Electric Europe B.V. Czech Branch Pekarska 621/7, 155 00 Praha 5, Czech Republic Tel: +420-255-719-200 / Fax: -

Russia FA Center Mitsubishi Electric (Russia) LLC St. Petersburg Branch

Piskarevsky pr. 2, bld 2, lit "Sch", BC "Benua", office 720; 195027, St. Petersburg, Russia Tel: +7-812-633-3497 / Fax: +7-812-633-3499

Turkey FA Center Mitsubishi Electric Turkey A.S. Umraniye Branch

Serifali Mah. Kale Sok. No:41 34775 Umraniye - Istanbul, Turkey Tel: +90-216-969-2500 / Fax: +90-216-526-3995

Trademarks and registered trademarks

MELSOFT, GOT, CC-Link, CC-Link IE are either trademarks or registered trademarks of Mitsubishi Electric Corporation in Japan and other countries. ETHERNET is a registered trademark of Xerox Corp.

SD and SDHC Logos are registered trademarks or trademarks of SD-3C, LLC.

VNC is a registered trademark of RealVNC Ltd. in the United States and other countries.

PictBridge is a registered trademark of Canon Inc.

Android and Google Chrome are trademarks or registered trademarks of Google Inc.

Safari and iPhone are trademarks of Apple Inc., registered in the U.S. and other countries. The iPhone trademark is used under license from AIPHONE CO., LTD.

Other product and company names are either trademarks or registered trademarks of their respective owners.

The actual color may differ slightly from the pictures in this catalog. The actual display may differ from what are shown on GOT screen images.

Precautions before use

This publication explains the typical features and functions of the products herein and does not provide restrictions or other information related to usage and module combinations. Before using the products, always read the product user manuals. Mitsubishi Electric will not be held liable for damage caused by factors found not to be the cause of Mitsubishi Electric; opportunity loss or lost profits caused by faults in Mitsubishi Electric products; damage, secondary damage, or accident compensation, whether foreseeable or not, caused by special factors; damage to products other than Mitsubishi Electric products; or any other duties.

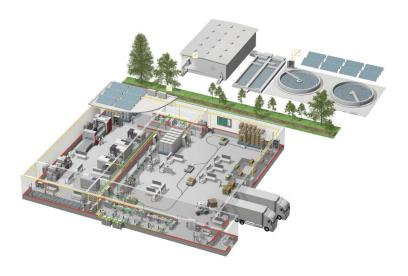


For safe use

- To use the products given in this publication properly, always read the relevant manuals before beginning operation.
- The products have been manufactured as general-purpose parts for general industries, and are not designed or manufactured to be incorporated in a device or system used in purposes related to human life.
- Before using the products for special purposes such as nuclear power, electric power, aerospace, medicine or passenger-carrying vehicles, consult with
- The products have been manufactured under strict quality control. However, when installing the products where major accidents or losses could occur if the products fail, install appropriate backup or fail-safe functions in the system.



YOUR SOLUTION PARTNER



Mitsubishi Electric offers a wide range of automation equipment from PLCs and HMIs to CNC and EDM machines.



Low voltage: MCCB, MCB, AC



Medium voltage: VCB, VCC



Power monitoring, energy management



Compact and Modular Controllers



Inverters, Servos and Motors




Visualization: HMIs



Numerical Control (NC)



Industrial / Collaborative Robots



Processing machines: EDM, Lasers, IDS



Transformers, Air conditioning, Photovoltaic systems

A NAME TO TRUST

Since its beginnings in 1870, some 45 companies use the Mitsubishi name, covering a spectrum of finance, commerce and industry.

The Mitsubishi brand name is recognized around the world as a symbol of premium quality.

Mitsubishi Electric Corporation, established in 1921, is active in space development, transportation, semi-conductors, energy systems, communications and information processing, audio visual equipment and home electronics, building and energy management and automation systems, and has 183 factories, laboratories and offices worldwide in over 140 countries.

This is why you can rely on Mitsubishi Electric automation solution - because we know first hand about the need for reliable, efficient, easy-to-use automation and control in our own factories.

As one of the world's leading companies with a global turnover of over 4 trillion Yen (over \$40 billion), employing over 146,000 people, Mitsubishi Electric has the resource and the commitment to deliver the ultimate in service and support as well as the best products.

^{*} Not all products are available in all countries.

Global Partner. Local Friend.



The release date varies depending on the product and your region. For details, please contact your local sales office.

MITSUBISHI ELECTRIC CORPORATION
HEAD OFFICE: TOKYO BLDG., 2-7-3, MARUNOUCHI, CHIYODA-KU, TOKYO 100-8310, JAPAN
NAGOYA WORKS: 1-14, YADA-MINAMI 5, HIGASHI-KU, NAGOYA, JAPAN

Country/Region	Sales office
USA	+1-847-478-2100
Mexico ·····	+52-55-3067-7512
Brazil ·····	+55-11-4689-3000
China	+86-21-2322-3030
Taiwan	+886-2-2299-2499
Korea ·····	+82-2-3660-9569

Singapore++65-6473-2308
Malaysia++60-3-7958-3544
Indonesia+62-21-3192-6461
Vietnam+84-28-3910-5945
Thailand++66-2092-8600
Philippines++63-(0)2-8256-8042

India	····+91-20-2710-2000
Australia	····+61-2-9684-7777
Germany	····+49-2102-486-0
UK	+44-1707-28-8780
Italy	····+39-039-60531
Spain	+34-935-65-3131

France+33-1-55-68-55-6
Czech Republic ··· + 420-255-719-20
Turkey+90-216-969-250
Poland+48-12-347-65-00
Russia+7-812-449-51-34
South Africa+27-11-658-8100